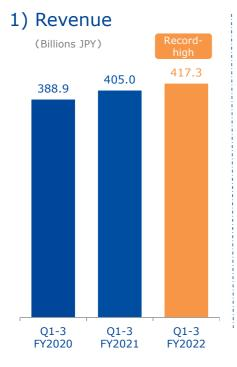


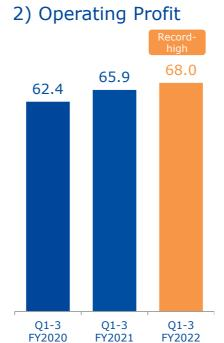
# **Financial Results**

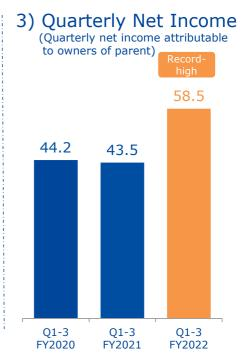
For the nine months ended December 31, 2021

February 14, 2022

# Steady Performance

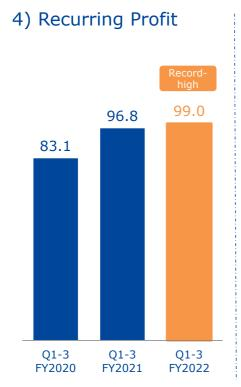







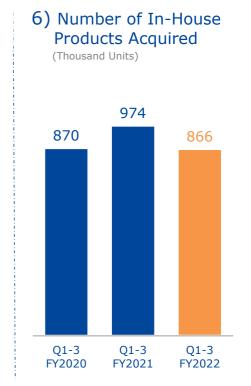
©2022 HIKARI TSUSHIN,INC. All Rights Reserved

1





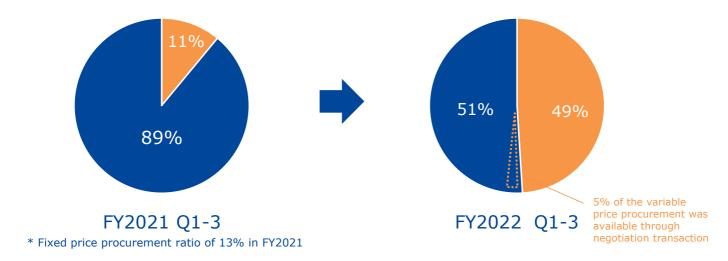
5) In-House Product



Profit increased despite increased procurement of electricity through negotiation transactions at higher unit price than the market price, to hedge against the risk of fluctuations in electricity transaction prices in the electricity business.

# Procurement Composition in the electricity business

- Variable price procurement (mainly in JEPX Spot Market)
- Fixed price procurement (mainly through negotiation transaction)

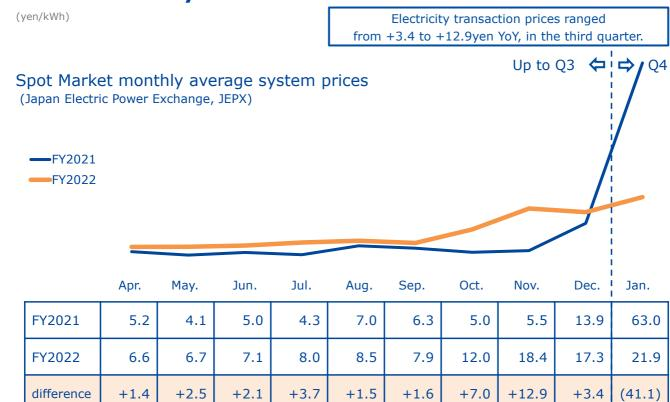


Increased fixed price procurement to hedge against the risk of fluctuations in electricity transaction prices.

©2022 HIKARI TSUSHIN,INC. All Rights Reserved

3

# **Electricity Transaction Prices**



# **Electricity Business Estimated effects**

Main factors affecting the performance



Expected impact on the recurring profit and operating profit

\* This simulation is based on certain conditions and may differ from the actual amount of impact if it were to occur.

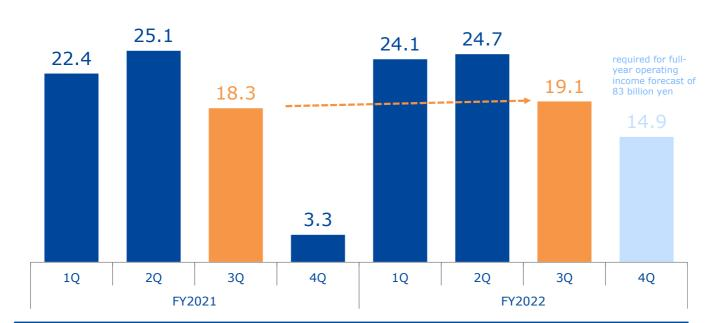
Spot market system prices	Effects The difference from monthly average spot unit price of 10 yen/kWh	
In the case that the monthly average price is 20 yen/kWh	About 1.7 to 2.7 billion yen lose per month	
In the case that the monthly average price is 63 yen/kWh* (*same level as the price hike in January 2021)	About 4.5 to 9.0 billion yen lose per month	

©2022 HIKARI TSUSHIN,INC. All Rights Reserved

5

# Quarterly Operating Profit

(Billions JPY)



Profits increased year on year, despite being affected by the rise in electricity transaction prices.

### **Business Areas**

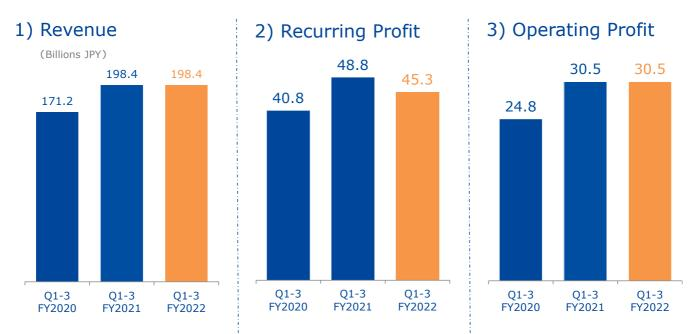
Segments	Main Business	Conceptual Image	Target	Marketing Method
	Internet connection line	E/U Interest		Door-to- door sales, TMS, etc.
Corporate Service	Content			
Corporate Service (In-house products for companies)	Industry-specific IT Solutions	EPARK	SMEs	
	Electricity			
Individual Customer Service (In-house products for individuals)	Internet connection line	TU Betterfort		Website, TMS, etc.
	Content		Total State and a	
	Water delivery	¥1	Individuals	
	Electricity			
Commission-based Sales (Third-party products)	Internet connection line	El Co		Shop, TMS, etc.
	Mobile phones	A LONG	SMEs	
	OA equipment	actors • •	Individuals	
	Sales of insurance by agent	Rs 🚚		

©2022 HIKARI TSUSHIN,INC. All Rights Reserved

7

# Corporate Service

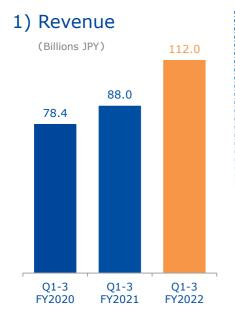
Main business: Internet communication line, content, electricity, industry-specific IT solutions, etc.

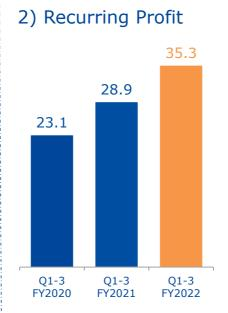


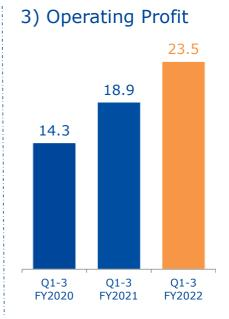
Operating profit was flat due to a review of the procurement composition in the electricity business.

# **Individual Customer Service**

Main business: Internet communication line, content, water delivery, etc.







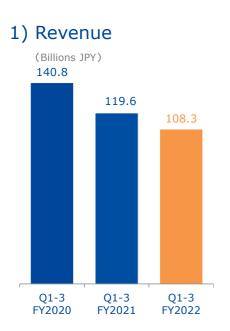
Revenue and profit increased mainly in the water delivery business.

©2022 HIKARI TSUSHIN,INC. All Rights Reserved

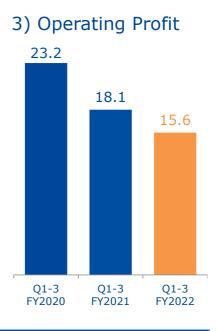
9

## Commission-based Sales

Main business: Commission-based sales for mobile phones, OA equipment, insurance, etc.







Revenue and profit tend to decrease due to change in external environment.

# Non-Operating Profit

Billions JPY)					
	FY2020	FY2021	FY2022		
	Q1-3	Q1-3	Q1-3		
Operating Profit	62.4	65.9	Record- high 68.0		
Financial revenue + Financial expenses	1.5	▲2.8	7.1		
Share of loss (profit) of entities accounted for using equity method	2.0	3.5	9.7		
Other non-operating expenses (income)	0.8	6.5	0.3		
Quarterly profit (loss) before income taxes	66.8	73.1	Record- high 85.3		
Corporate income tax expenses	▲20.4	▲26.2	▲23.6		
Non-controlling interests	▲2.1	▲3.2	▲3.0		
Quarterly net income attributable to owners of parent	44.2	43.5	Record- high 58.5		

©2022 HIKARI TSUSHIN,INC. All Rights Reserved

# Performance forecast : Steady progress

(Billions JPY)

Upward revision of net income attributable to owners of the parent

	FY2022 Q1-3	FY2022(E)			
	Actual Results	Forecast		Progress Rate	
Revenue	417.3		585.0		71%
Operating Profit	68.0	83.0			82%
Quarterly net income and net income attributable to owners of parent	58.5	Before	58.5	Upward revision	100%
	38.3	After	65.0		90%

## Consolidated Cash Flow

(Billions JPY)

	FY2020	FY2021	FY2022	
	Q1-3	Q1-3	Q1-3	
Cash Flow from Operating Activities	+67.5	+56.4	+32.7	
Cash Flow from Investing Activities	(52.2)	(78.4)	(92.9)	
Free Cash Flow	+15.3	(22.0)	(60.1)	
Cash Flow from Financial Activities	+59.4	+30.4	+53.8	

©2022 HIKARI TSUSHIN,INC. All Rights Reserved

13

# **Net Cash Assets**

\*Cash and deposits + listed investment securities (not including listed subsidiaries) – interest-bearing liabilities



# Listed stock investment policy/approach (principles)

- Net investment
- Stable
- \*Invest in stable companies with sound cash flow, recurring revenue, solid financial foundation, etc.
- We shall consider "Purchasing stocks means that we own part of the business"
- We will aim to establish a good relationship with companies we have invested in

©2022 HIKARI TSUSHIN,INC. All Rights Reserved

15

# Listed company stock investment status (1)EY Number of companies we have invested in: 51:

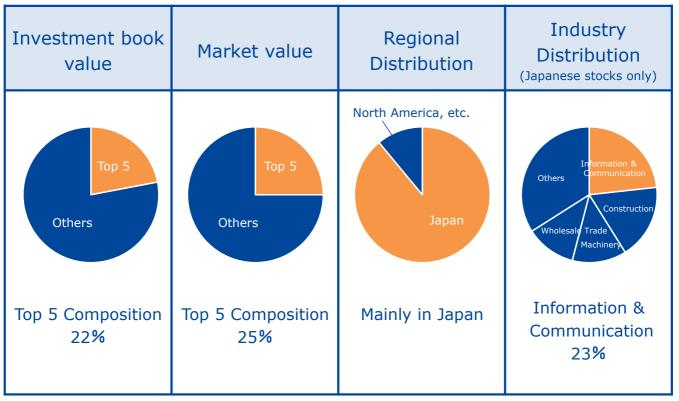
Number of companies we have invested in: 511 (including 17 affiliated companies accounted for by the equity-method)

(1)	(2)	(2)/(1)
Investment book value As of the end of December 2021	Look-through earnings Last 12 months *	<b>EY</b> <u>E</u> arnings <u>Y</u> ield
452.1 billion yen	64.2 billion yen  (Including 12.1 billion yen for affiliated companies accounted for by the equity-method)	14.2%

<sup>\* &</sup>quot;Look-through earnings" is calculated by multiplying operating profit of each of the companies we invested in by our stock holding ratio and adding them all up.

<sup>\* &</sup>quot;Last 12 months" means four quarters from January 2021 until the end of December 2021 for which financial results have been announced.

### Listed company stock investment status (2)Portfolio



©2022 HIKARI TSUSHIN,INC. All Rights Reserved

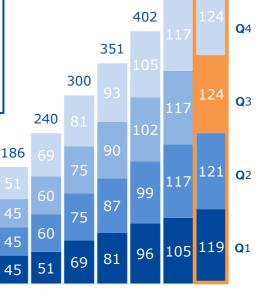
# Dividends per share

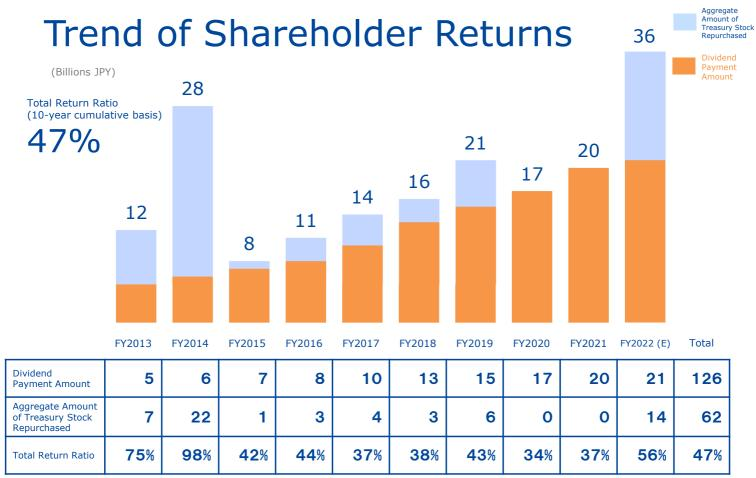
(JPY)

 No dividend decrease for 19 consecutive fiscal years since its resumption in FY2004 (planned)

 Dividend increase for 11 consecutive fiscal years since FY2012 (planned)

121 yen
(Plan to increase the dividend
by 32 yen compared to the
previous fiscal year)





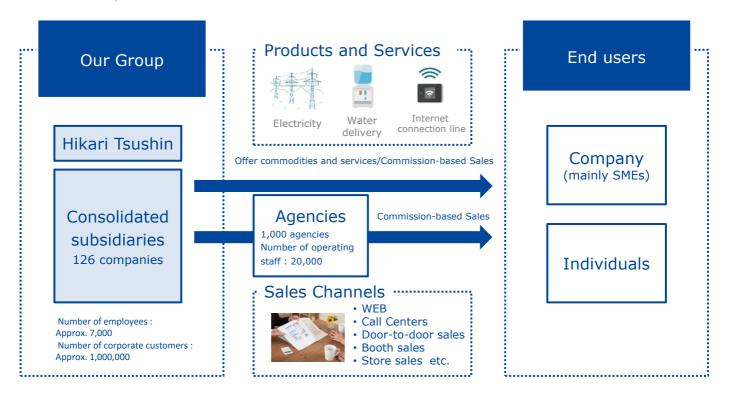
©2022 HIKARI TSUSHIN,INC. All Rights Reserved

19

# **Basic Information**

## **Business Overview**

As of March 31, 2021

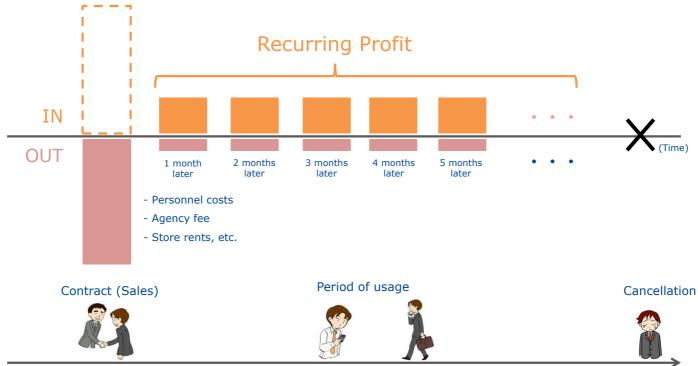


©2022 HIKARI TSUSHIN,INC. All Rights Reserved

21

# Representative Earnings Model

(conceptual image of earnings per deal)



(Time)

## **Explanation of Recurring Profit and Acquisition Cost**

(Billions JPY)	FY2021				
	Total	Recurring		Lump-sum	
Revenue	559.4	Communication usage fees from Company's customers, commission income from telecommunication carriers and insurance companies	389.4	Initial commission income, hardware sales proceeds of hardware, etc.	170.0
Cost of goods sold + SGA expenses	(490.2)	Cost of service provided, cost of customer retention such as billing costs, etc.	(281.2) Hardware purchasing cost, personnel expenses for marketing, sales commission to secondary agents, etc.		(209.0)
Operating Profit	69.2	Recurring Profit	108.3	Acquisition Cost	(39.0)

©2022 HIKARI TSUSHIN,INC. All Rights Reserved

2

# Our Sustainability

## Our Sustainability

#### **Management Principles**

- Contribute to stakeholders by providing products and services that meet the needs of the times
- Follow the true nature of our company as we respond in a timely and appropriate manner to those changes, take a medium- to long-term perspective to propose and implement strategies aligned with the circumstances of the times, in order to improve our sustainable corporate value

#### Management Vision

- Secure stable earnings and stable profit growth based on Recurring profit

#### Materiality

 Adapt to changes in the business environment (1) Revenue
Structure/Risk
Diversification

(2) Pursue Capital
Efficiency
Development

(3) Human
Resources
Development

(4) Speedy
Management

©2022 HIKARI TSUSHIN,INC. All Rights Reserved

25

### (1) Revenue Structure/Risk Diversification

### Revenue Structure

Business model centered on recurring profit, which is long-term, stable earnings

Operating income = Recurring profit + Acquisition cost

Long-term, stable Mainly variable costs earnings

Recurring profit is long-term, stable earnings, and unlikely to see a large deterioration in the short run. Acquisition costs are variable costs, over which the company has control on its own. Accordingly, the revenue structure is adaptable to changes in the business environment.

### Risk Diversification

A system that does not depend on a specific target (business, product, customer, business partner, sales channel, etc.)

Corporate customers Approx. 1,000,000

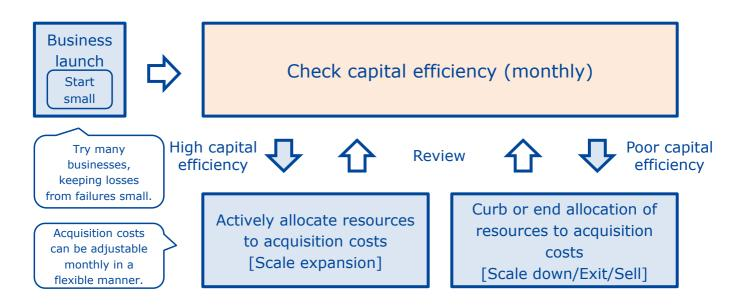
Agencies
Approx. 1,000





## (2) Pursue Capital Efficiency

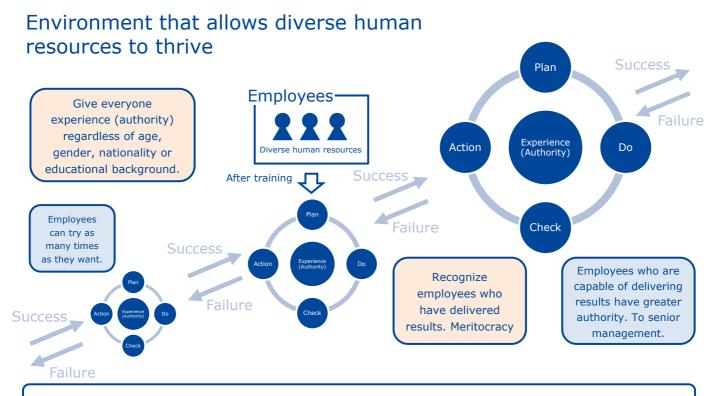
- Pursue high capital efficiency by avoiding focusing management resources on businesses with poor capital efficiency
- Improving capital efficiency by continual cost reduction and cash flow improvement regardless of business performance



©2022 HIKARI TSUSHIN,INC. All Rights Reserved

27

# (3) Human Resources Development



Foundation: Work environment that allows employees to focus on their work

## (4) Speedy Management

Swift decision-making enabled by a flatter organizational hierarchy and delegation to departments

#### 5-levels Organization Hierarchy



- Decentralization allows for quick and decisive decision-making on opportunities and threats.
- Decisions can be made at the appropriate level and key issues can be addressed at each level of the organization.
- Employees can act on their own initiative

©2022 HIKARI TSUSHIN,INC. All Rights Reserved

29

### Environment-1 Effort to achieve decarbonized society

On May 10, 2021, we released our new electric power service, "Fuleco".

It is an environmentally friendly power service to supply electricity derived from renewable energy with non-fossil fuel energy certificates, and is environmentally valuable.





In case of a contract for 50A and 500kWh of monthly usage, the amount of annual  $CO_2$  reduction is estimated to be about 2,916 kg, which is equivalent to 208 Japanese cedar trees.

\*Estimate based on certain conditions. For more information, please visit the Fuleco website, https://fuleco.net/.

- \*1 Data of FY2021 plan
- \*2 This electricity includes hydro, thermal, nuclear, FIT electricity, renewable energy, etc.
- \*3 Since non-fossil fuel energy certificates for renewable energy are purchased through market transactions, we may not be able to procure sufficient quantity.

### **Environment-2 Protection of water resources**

We are implementing the following measures working with local communities, experts, etc.

#### Forest maintenance activity

Considering that a forest with a high function to conserve water source creates a high-quality water resource and generates a rich dietary life, we are maintaining forests by thinning, etc. to create healthy forests.

#### Mt. Fuji clean-up activity

We regularly participate in clean-up activities held by local communities and specialists to protect the environment surrounding Mt. Fuji.

#### Minamiaso rice planting/harvesting

We support the rice fields in front of our factory and are working on a groundwater conservation activity to grow rice using a farming method that stores water all year round.

# Provision of water to welfare facilities

To effectively utilize home delivery water that Premium Water's users did not receive and help to improve welfare, we provide local welfare facilities for the disabled with water servers and home delivery water free of charge.

©2022 HIKARI TSUSHIN,INC. All Rights Reserved

31

### Environment-3 Reduce resources and waste

### Non-possession

- Tangible fixed assets accounted for 1.7% of the total assets as of the end of the fiscal year ended March 2021.

#### Reuse

- When purchasing furniture and fixtures, used items are selected in principle.
- Reuse shelves are available for employees to share stationery and office supplies, and this reduces the number of new items purchased and waste.

### **Paperless**

- Other efforts include promoting paperless meetings including the meetings of the Board of Directors.
- Encourage suppliers to digitize invoices and other mailed items.

### Social-1 Development of management personnel

### Promotion of diversity

- Through a thorough performance-based evaluation, the Group practices a fair performance evaluation that is free from bias based on age, gender, nationality and educational background.

### Meritocracy

- Based on the idea that experience makes people grow, we give employees countless opportunities to tackle challenges, and highly evaluate those who deliver results. Those who can make achievements gain a greater authority and are promoted to executive positions.

### Respect for human rights

- The Group respects human rights and the basic rights of workers, and strives to eliminate unfair discrimination, harassment, forced labor, and child labor.
- The Group focuses on allowing employees to perform activities in good mental and physical health by establishing a counseling desk for employees to talk about any troubles and worries that they may have.

©2022 HIKARI TSUSHIN,INC. All Rights Reserved

33

### Social-2 Creating a comfortable workplace

### Working hours

- Long work hours and working on holidays are prohibited in principle.

### Various systems

- The Group created a work environment that allows employees to work comfortably by developing systems including flextime, childcare leave and shortened work hours, and support systems for returning to work after childbirth.
- The Group promotes health improvement activities including subsidizing vaccination through the Group's health insurance association.

### Setting up an opinion-box system

- We have established a system that allows employees to directly pass on their opinions, concerns, etc. to the management and executives while either disclosing their identity or doing so anonymously.

### Social-3 Social contribution activities

#### **Economic contributions**

- The Group runs businesses all over Japan, and its continuous profit growth leads to economic growth of the entire society, job creations in a broad range of fields and revitalization of local communities.

### Contribution to local government

- The Group donates to Toshima-ku (head office location) some of the shareholder benefit items given by companies in which the Group invests. In November 2021, the Group received a letter of appreciation from the Toshima Ward Residents Council of Social Welfare.
- The Group donates used stamps to Toshima-ku Residents Council of Social Welfare. (Used stamps are turned into money and used as funds for the welfare businesses.)
- The Group regularly cleans the vicinity of Ikebukuro Station in Toshima-ku.
- The Group supports the NPO Ecocap Promotion Association that collects plastic caps of PET (plastic) bottles to raise money for vaccinations.

©2022 HIKARI TSUSHIN,INC. All Rights Reserved

35

### Governance-1 Corporate Governance

#### Remuneration of executive directors

Remuneration of executive directors is determined based on indices including operating profit in order to incentivize executive directors to improve the intrinsic corporate value from a long-term perspective and to achieve performance targets from a short-term perspective.

### Risk Management

As part of our response to the basic policy for internal control determined by the Board of Directors, we hold regular meetings to gather internal risk information and report to the Audit and Supervisory Committee.

### Information Security / Business Continuity Plan

To manage the personal information of our customers and employees properly, we are trying to establish a system that allows us to comply with laws and regulations, prevent breaches of contracts, gather and manage information, and propose an appropriate operational procedures.

In addition, we have set crisis management rules for the risks that would occur in our daily business operations and the risks caused by external factors such as disasters, and are creating a BCP system.

#### **Disclaimer**

Information mentioned in this material, other than that related to historical and current facts, is determined based on information currently available to HIKARI TSUSHIN and hypotheses built. Since information may be affected by uncertainties included in such hypothesis and judgement, and by changes in future economic environment, etc., it may differ from future performance of the Company and the HIKARI TSUSHIN Group.

The forward-looking statements contained in this material are prepared as of the date of this material (or the date otherwise specified) as mentioned above. The Company neither has an obligation nor policy to update such forward-looking statements with the latest information whenever necessary.

Furthermore, information in regard to matters other than the Company or Group companies stated in this material are cited from sources such as public information. The accuracy and adequacy of such information are not verified by the Company, and therefore are not guaranteed. The Company will not be held responsible for any damage that may occur as a result of the use of this material.

#### **Notes in Regard to Insider Trading**

An investor (primary information receiver) who has received non-public material facts directly from a company shall not make sales or purchases of stocks, etc. before such information is "publicized" (Article 166 of Financial Instruments and Exchange Act). In accordance with the provisions of Article 30 of the Order for Enforcement of the Financial Instruments and Exchange Act, information is deemed to have been made "public" 12 hours after such information has been publicized in two or more journalistic organizations, or when notification to the security exchange is made by the company and further listed via electronic means (TDnet's Timely Disclosure Information Viewing Service and EDINET public website) as provided by the Cabinet Office Ordinance.